

Insight Acoustic Glass Moving Walls

www.creatif.org.uk

02_Insight: Acoustic Glass Moving Walls

Insight is a very special kind of moving wall with maximum transparency and optimum acoustics.

The philosophy of precise engineering carries through to the internal mechanisms. Basic panels have extension rods within the frame and the final panel in a run features a telescopic nose in a solid material. Alternatively, an expanding jamb can be specified.

Insight from Creatif is the only glass moving wall system to offer a fully glazed pass door, both inset and full-height. The acoustic performance of Insight is a truly remarkable Rw 45db.

Contents:


Page 03-04
Page 05
Page 06
Page 07
Page 08
Page 09
Page 10
Page 11
Page 12
Page 13

Gallery
Technical Details
Standard Stacking Configuration
Technical Informations
Finishes
Panels Elevations
MFC Colours
Writable Surfaces
Antibacterial Surfaces
Contact









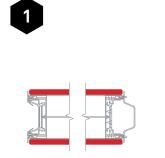




05_Technical Details

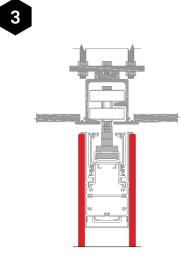
- 1. Standard Panel
- 2. Fixed Jamb
- 3. Twin Point
- 4. Single Point
- 5. Floor Seal
- 6. TP with Pelmet
- 7. SP with Pelmet

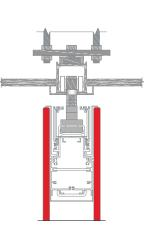
Contact Creatif for info on closing elements: sales@creatif.org.uk





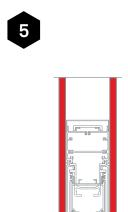
2

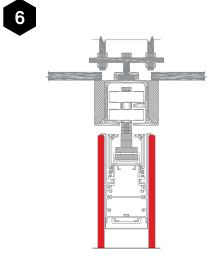


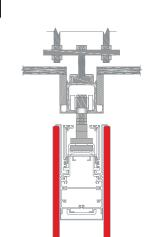


4

7







06_Standard Stacking Configurations

Config A Single-point Config B Twin-point, H-park

Config C Twin-point, Offset Stack

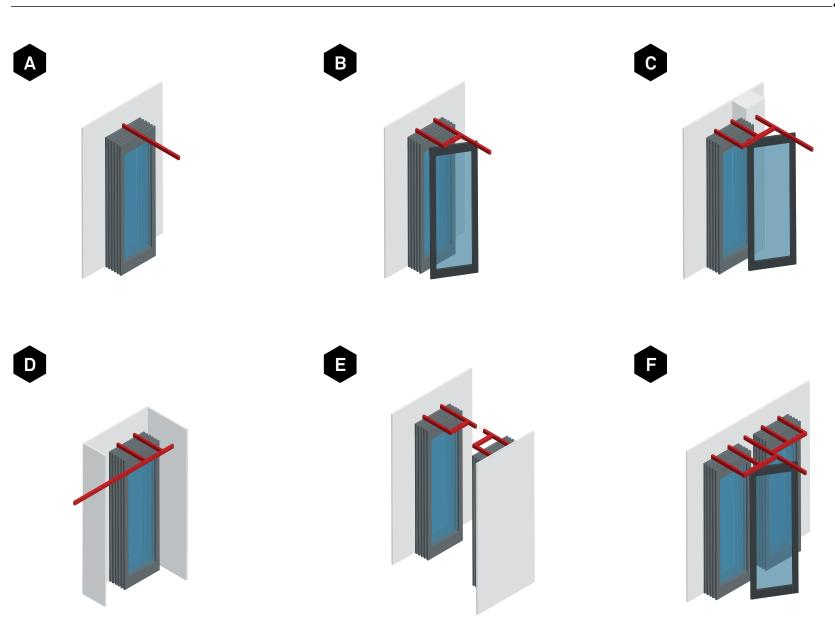
Config D Twin-point, Linear Stack

Config E Twin-point, H-park Split Config F Twin-point,

Split Offset Track

Please note:

Panel thickness will vary depending on system type. Other stacking options are available on request.



07_Technical Information

Insight features superb engineering. Each panel is formed from a 90mm aluminum frame overclad either side with 6mm toughened glass. The frame is concealed by an ultrathin frit on the inside face in any RAL colour.


	INSIGHT
Acoustic ratings dB (Rw)	53 dB
Panel thickness	110mm
Weight KG/M2	Contact Creatif for details
Max. height	3500mm
Max. panel width	1250mm
Board type	SAA Aluminum Profiles + Glass
Operable seal	Semi-automatic (button operated)
Track system	Aluminum SP+ TP
Tolerance height MM	+/-3mm
Tolerance width MM	+/-3mm

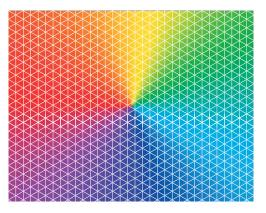
08_Finishes

Other colours available on request. Contact Creatif:

sales@creatif.org.uk








Back-painted glass

Manifestations

Powder-coated RAL colours for profiles and tracks Other colours available on request





Internal Blinds

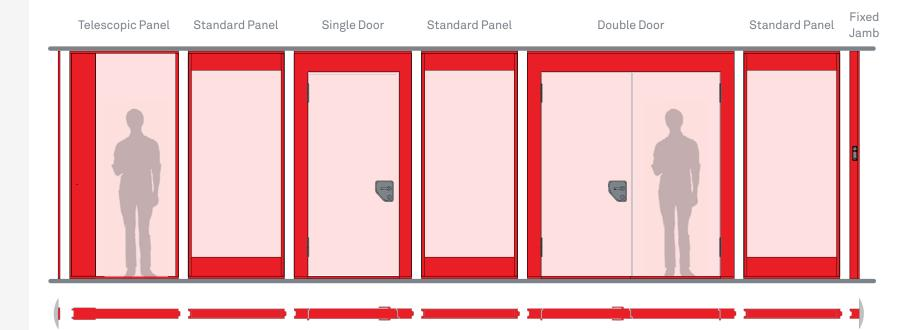
Switch Privacy Glass

»

09_Panel Elevations

For constraints and variations contact Creatif: sales@creatif.org.uk

Ironmongery and Vision panels subject to constraints, contact us for Information




10_MFC Colours

Tough, long-lasting melamine faced chipboard available in a range of high quality finishes to suit any inteior.

Our cost-effective, high-quality MFC boards come in a variety of colours.

Please contact us for a sample.

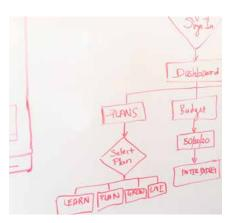


11_Writable Surfaces

Functional, flexible workspaces that are designed for collaborative and agile working benefit greatly from extra writing surfaces for those all important meetings and brain-storming sessions.

With our writable finishes, you can literally write all over our Insight walls.

Our Drywipe and Backpainted glass finishes also come with optional handy magnetic capabilities built in.





Chalk board



0,7

Back-painted glass



 \rangle

13_Contact

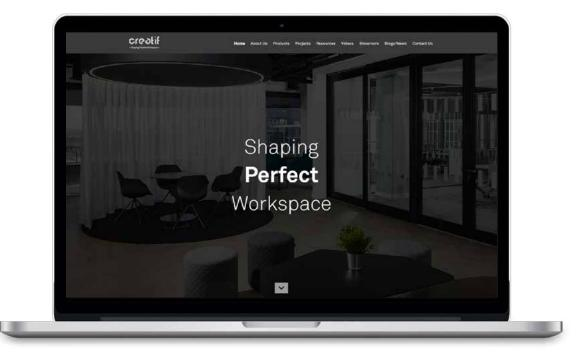
<u>Details</u>

T: +44 (0) 113 270 1239 F: +44 (0) 113 239 1672 E: info@creatif.org.uk

Head Office

Unit 2 National Road Business Park, National Road, Leeds LS10 1TE

Visit our website to find out more...



www.creatif.org.uk